



Spire Metering offers the latest in Commercial/Industrial ultrasonic metering technology for reliable flow measurement. The rugged 280W-CI water meter will provide sustained flow accuracy for the life of the meter while providing connectivity to smart AMR/AMI solutions.

Applications

- Any application that requires high accuracy across all flow rates for revenue billing
- Municipal, commercial, and distribution applications including reclaim and irrigation water requirements
- Commercial buildings: malls, campus, hospitals, industrial parks, airports, facilities
- Industrial water: steel, heavy manufacturing plants, power plants, food & beverage



- Leak and tamper detection, DMA (District Metered Area) leakage detection system
- AMR/AMI projects which require flow accuracy with an economical solution

Features & Benefits

- Fully encapsulated in a heavy-duty enclosure with IP68 rating
- No moving parts; dependable ultrasonic performance without maintenance
- Excellent performance at all flow rates; accuracy does not degrade over the life of the meter
- NSF-61G Approved
- Not affected by water impurity. Withstands the challenges in harsh environments, such as the Middle East and Africa
- Low pressure drop. Saves significant pumping cost
- Exceed ISO4064 Class D and AWWA C715

- 10 Year battery life
- Bi-directional flow; no strainer required
- · Does not measure entrained air in pipe
- · Unaffected by magnetic interference
- DN50 (2") to DN600 (24") sizes
- Tamper-proof design
- AMR/AMI ready with Encoder pulse, 4-20mA, M-Bus, Modbus, BACnet, long range RF or GPRS wireless
- Data Logger with 700 daily totals and 24 monthly totals
- Built-in temperature sensor for wide range temperature compensation









A member of the wPrimeTM Series, the 280W-CI Ultrasonic Water Meter is specially designed for commercial and industrial water metering applications where the environment is challenging and traditional mechanical water meters fail.

280W-CI is carefully engineered to offer robust performance in harsh environments. The flow sensor utilizes a crystal to generate an ultrasonic signal. There are no moving parts to wear out over time, as in traditional mechanical meters. The electronics, transducers and cables are all encapsulated in a heavy-duty metal enclosure which is IP 68 rated. It is suitable for both outdoor and indoor applications and anywhere the meter may be submersible.



The 280W-CI offers the most advanced water flow measurement by using state-of-the-art multi-path ultrasonic technology. It employs 2 pairs or 4 pairs of ultrasonic transducers to interrogate the flow from different positions, so that flow profile distortion has minimal impact on the measurement results. This is a significant improvement compared to singlepath ultrasonic flow meters, because it is very common in real applications that there is not enough straight-pipe run after an elbow, a valve or a pump, or the sensor installation is not perfectly aligned with existing pipe line. In those scenarios, turbulence (swirl) or other type of secondary flow could cause errors with single-path flow meters.

The technical specification of the 280W-CI water meter meets the ISO 4064 (or OIML R49) water meter standards for Class D accuracy, and exceeds the AWWA C715 water meter standard. The operational temperature ranges from 0.1°C (32.2°F) to 60°C (140°F) including safety temperature up to 85°C. The large display can be set to display the flow total, flow rate, working time, leakage alarm, reverse flow, and more. The meter also has a remote readout which could be configured as pulse, M-Bus, RS485/Modbus, pulse, 4-20mA, BACnet, or, wireless.

Spire Metering's 280W-CI Ultrasonic Water Meter stands out among the competition due to its rugged design, wide dynamic range, robust performance and extensive AMR functions. The 280W-CI performs reliably when the water has particulate or the environment is harsh. Both commercial and industrial installations can profit from the advantages of precision, wear-free water flow measurement, operational security and long service life.

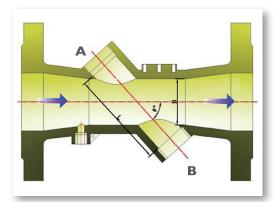






Operating Principle

The wPrime™ series ultrasonic water meter consists of a flow-cell, a pair of ultrasonic flow transducers and an integrator. The transducers are firmly mounted on the flow-cell at the optimal position. As illustrated, the transducers face each other with one on the upstream, and the other on the downstream.



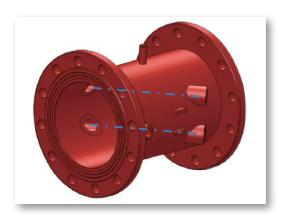
The integrator (or calculator) controls the two ultrasonic transducers to transmit and receive ultrasounds to conduct precise flow measurement. Specifically, it operates the two transducers which transmit a pulse of ultrasonic energy into the water flow toward the opposite transducer. The integrator detects the pulse signal which has traveled within the flow tube, and then is received by the opposite transducer. With advanced digital signal processing technology, the integrator precisely measures the arrival (or transit) time of each pulse signal.

Since the transit-time difference between the two pulses is directly proportional to flow velocity, it can calculate the flow velocity and flow rate. This is accomplished by combining it with the geometry of the flow-cell and fluid dynamics theory.

Only ultrasonic pulses are used to interrogate the flow which enables the meter to have no moving parts. Since the principle is based on the transit-time difference instead of transit-time, all the interfering factors, such as temperature, pressure, solids concentration and water quality, are cancelled out. The end result is an ultrasonic metering system which is inherently robust!

Multi-path Technology

In real application, it is not easy to install the flow sensor perfectly in line with the pipe line. A slight misalignment could cause flow profile distortion inside the flow sensor, and thus cause significant measurement errors. Spire Metering developed a unique multipath technology to solve this problem. Two or more pairs of ultrasonic transducers are mounted on the flow sensor body to interrogate the flow from four different paths. A flow calculation algorithm based on fluid dynamics theory is then used to derive an average flow reading with improved accuracy.







Automatic Meter Reading

The wPrime™ series water meter offers a variety of interface options, such as M-Bus, pulse, RS485/ Modbus, BACnet, Pulse encoder, 4-20mA and wireless (GSM, GPRS and Radio). It is very flexible to be integrated into an AMR/AMI system.

Spire Metering also offers a complete range of AMR/AMI solutions as well as an integrated billing system. The SpireCapture system is a cutting edge fixed automatic meter reading system which integrates both wired and wireless AMR/AMI technologies. The system provides a unified platform for meter reading and data management through M-Bus networks, RF wireless networks, GSM/GPRS cellular networks as well as TCP/IP networks. In addition, it works seamlessly with Spire Metering's billing software to make data exchange fast, easy and reliable.

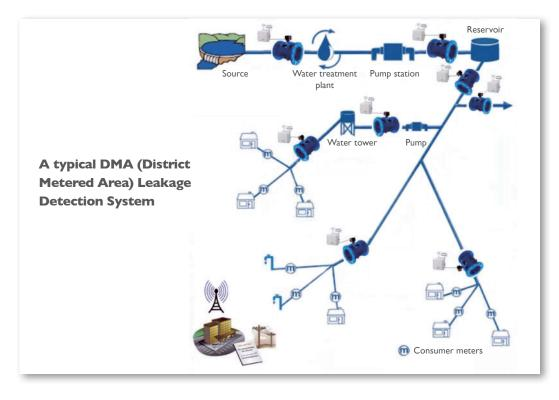
SpireCapture is an advanced, highly robust meter reading solution that delivers

comprehensive usage information as well as timely, high-resolution meter reading. This data enables gas, water, heat and electric utilities to eliminate on-site visits and estimated reads, reduce theft and loss, implement time-of-use billing, and profit from all of the financial and operational benefits of fixed-network AMI/AMR.

For information on AMR/AMI parts, such as concentrators, repeaters, protocol convertors, data collection devices and more,

please contact: solutions@spiremt.com









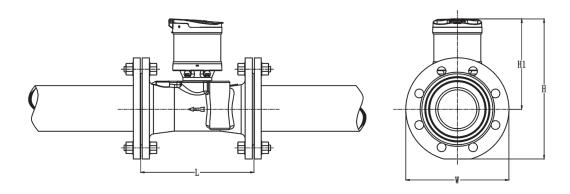


Technical Specifications

Nomina	al Size	DN50 2"	DN65 2 ½"	DN80 3"	DN100 4"	DN125 5"	DN150 6"	DN200 8"	DN250 10"	DN300 12"	DN350 14"	DN400 16"	DN450 18"	DN500 20"	DN600 24"
	mm	200	200	225	250	250	300	350	450	500	500	500	500	500	500
L	inch	7.9	7.9	8.9	9.8	9.8	11.8	13.8	17.7	19.7	19.7	19.7	19.7	19.7	19.7
w	mm	165	182	201	221	245	284	340	404	460	520	580	640	715	840
VV	inch	6.5	7.16	7.9	8.7	9.64	11.2	13.4	15.9	18.11	20.47	22.83	25.20	28.15	33.07
H1	mm	224	229	231	235	257	254	273	327	345	394	439	499	554	674
н	inch	8.8	9	9.1	9.25	10.13	10	10.74	12.89	13.58	15.51	17.28	19.65	21.81	26.54
	mm	300	310	320	335	370	385	434	530	575	644	689	749	804	924
Н	inch	11.8	12.2	12.6	13.2	14.56	15.15	17.1	20.86	22.63	25.35	27.13	29.49	31.65	36.38
M/-:	kg	8	8.6	10	12.5	16.4	23	31	56.5	85.6	108	125	172	195	282
Weight	lbs	17.6	18.96	22	27.5	36.1	50.7	68.3	124.5	188.7	238.1	275.6	379.2	429.9	621.7
0.4	m³/h	31.25	50	78.75	125	200	312.5	500	787.5	1250	1250	2000	2000	3125	5000
Q4	GPM	138	220	347	550	881	1376	2201	3467	5500	5500	8810	8810	13760	22010
0.3	m³/h	25	40	63	100	160	250	400	630	1000	1000	1600	1600	2500	4000
Q3	GPM	110	176	277	440	704	1101	1761	2774	4400	4400	7040	7040	11010	17610
02	m³/h	0.16	0.26	0.4	0.64	1	1.6	2.56	4	6.4	6.4	10	10	16	25.6
Q2	GPM	0.7	1.1	1.8	2.8	4.5	7	11.3	17.8	28.2	28	45	45	70	113
0.1	m³/h	0.1	0.16	0.25	0.4	0.64	1	1.6	2.52	4	4	6.4	6.4	10	16
Q1	GPM	0.4	0.7	1.1	1.8	2.8	4.4	7	11.1	17.6	18	28	28	44	70
	m³/h	0.02	0.03	0.04	0.05	0.06	0.08	0.1	0.15	0.25	0.8	1.5	4	7	10
Qs	GPM	0.09	0.13	0.18	0.22	0.26	0.35	0.44	0.66	1.1	3.5	6.6	17.6	30.9	44.1
Pipe J	Joint							DII	√ Flange						
Body M	aterial				Cast Iro	n				-	(Carbon Ste	el		

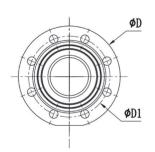
Note:

- 1) Default flange is DIN type (metric) flange. ANSI flange is available upon request.
- 2) The metrology parameters shown in this table is for R250. Other dynamic ranges are available upon request.









Flange Data

Nominal Size	Outer Diameter D (mm)	Number of Holes	Center Circle Diameter of the Holes D1 (mm)	Bolt Size
DN50	165	4	125	M16
DN65	182	4	145	M16
DN80	197	8	160	M16
DN100	218	8	180	M16
DN125	245	8	210	M16
DN150	283	8	240	M20
DN200	335	12	295	M20
DN250	405	12	355	M24
DN300	460	12	410	M24
DN350	520	16	470	M24
DN400	580	16	525	M27
DN450	640	20	585	M27
DN500	715	20	650	M30
DN600	840	20	770	M33

R400 Flow Table

Nomin	Nominal Size		DN65 2 ½"	DN80 3"	DN100 4"	DN125 5"	DN150 6"	DN200 8"	DN250 10"	DN300 12"
	m³/h	78.75	78.75	125	200	312.5	500	787.5	1250	2000
Q4	GPM	346.73	346.73	550.36	880.58	1375.90	2201.44	3467.27	5503.60	8805.76
03	m³/h	63	63	100	160	250	400	630	1000	1600
Q3	GPM	277.38	277.38	440.29	704.46	1100.72	1761.15	2773.82	4402.88	7044.61
03	m³/h	0.256	0.256	0.4	0.64	1.024	1.6	2.56	4.096	6.4
Q2	GPM	1.13	1.13	1.76	2.82	4.51	7.04	11.27	18.03	28.18
01	m³/h	0.16	0.16	0.25	0.4	0.64	1	1.6	2.56	4
Q1	GPM	0.70	0.70	1.10	1.76	2.82	4.40	7.04	11.27	17.61
04	m³/h	0.02	0.025	0.03	0.04	0.05	0.07	0.15	0.25	0.3
Qs	GPM	0.09	0.11	0.13	0.18	0.22	0.31	0.66	1.10	1.32

R500 Flow Table

Nominal Size		DN50 2"	DN65 2 ½"	DN80 3"	DN100 4"	DN125 5"	DN150 6"	DN200 8"	DN250 10"	DN300 12"
04	m³/h	78.75	78.75	125	200	312.5	500	787.5	1250	2000
Q4	GPM	346.73	346.73	550.36	880.58	1375.90	2201.44	3467.27	5503.60	8805.76
03	m³/h	63	63	100	160	250	400	630	1000	1600
Q3	GPM	277.38	277.38	440.29	704.46	1100.72	1761.15	2773.82	4402.88	7044.61
02	m³/h	0.208	0.208	0.32	0.512	0.8	1.28	2.016	3.2	5.12
Q2	GPM	0.92	0.92	1.41	2.25	3.52	5.64	8.88	14.09	22.54
01	m³/h	0.13	0.13	0.2	0.32	0.5	0.8	1.26	2	3.2
Q1	GPM	0.57	0.57	0.88	1.41	2.20	3.52	5.55	8.81	14.09
0-	m³/h	0.02	0.025	0.03	0.04	0.05	0.07	0.15	0.25	0.3
Qs	GPM	0.09	0.11	0.13	0.18	0.22	0.31	0.66	1.10	1.32



Electrical Data

Power Supply: Battery, 3.6V, Lithium

Replacement Interval: 10 years at t_{BAT}<30°C (86°F) based on 1 reading per day through communication module

Power Consumption: <0.1W

Backup Power Supply: Internal SuperCap

M-Bus, Optional: long range Lora RF, pulse, Communication Interface: NI-Dus, Optional, 1019 1819 2 1 1 2 2 20mA, Modbus, BACnet / MSTP

CE approval: EN61326-1:2006

Electromagnetic Class: E2

Accuracy / MPE (Maximum Permissible Error)

MPE according to OIML R49 / ISO4064

+/-2% in range Q2 \leq Q < Q4; \pm 5 in range Q1 \leq Q \leq Q2

Metrology Data

Accuracy Class: 2 (according to ISO4064 / OIML R49)

Metrological Class: D (according to ISO4064 / OIML R49)

Range Q3/Q1: 250

Temperature Rating T30

Mechanical Data

Environmental Class: B. Optional A

Electromagnetic Class: E1

Environmental Temp: 0~55°C(32~131°F)

 $0.1\sim60^{\circ}$ C (32.2 $\sim140^{\circ}$ F) for permanent and up to 85 $^{\circ}$ C (185 $^{\circ}$ F) for short term Permissible Flow Temp:

(<24hours). However, factory calibration is done at room temperature only

Enclosure Protection: IP68

Integrator Detachable: No

Lid Cover Protection: Yes

Pressure: PN16

Pressure Loss

The pressure loss of a flow sensor is proportional to the square on the flow : $\Delta p = k \times Q^2$

Here Δp is pressure loss, Q is volume flow rate and k is the coefficient.

All meters have Δp less than 0.63bar at Q3, meet ISO4064 / OIML R49 standard and AWWA standard.

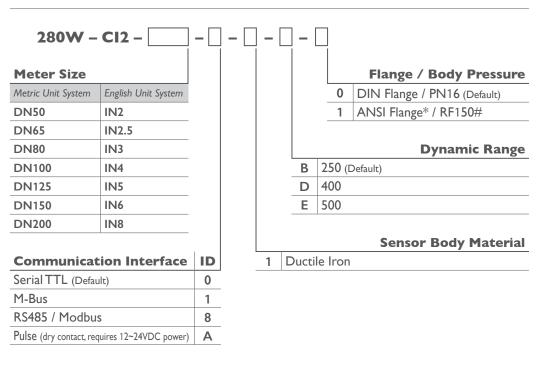


^{*}Note: for OMS-compliant wMBus, please contact support@spiremt.com for details.



Order Specifications

Base Unit



280W -	-	- [] -					
Meter Size							Flange / Body Pressure	
Metric Unit System	English Unit System					0)	DIN Flange / PN16 (Default)
DN250	IN10					1		ANSI Flange* / RF150#
DN300	IN12							
DN350	IN14							Dynamic Range
DN400	DN400 IN16				В	250	([Default)
DN450	IN18				D	400		
DN500	IN20				Е	500		
DN600	IN24							
								Sensor Body Material
Communicat	Communication Interface			2	Carb	on St	ee	I
Serial TTL (Defai	0	•						

*Note:

M-Bus

RS485 / Modbus

Pulse (dry contact, requires 12~24VDC power)

• The actual outer diameter and thickness of the water meter flange are slightly smaller than the ANSI flange standard.

All other parameters of the flange comply with the ANSI standard.





Optional Components (Choose One)

Model No.			
280AP-MB			
280AP-P2			
280AP-MOD			
280AP-MODAO			
280AP-MR-LR2xxx (xxx = 1:433; 2:470; 3:866; 4:868; 5:915)			
Datakite-d10-GPRS			
280AP-MSTP			

^{*}Note: The maximum cable length between the base unit and the interface adapter is 1.5m.

Example

280W-CI2-DN100-0-1-B-0 stands for the wPrime seriers C&I water meter for DN100 size with TTL serial output, DIN flange and Metric Unit display. Flow cell body is made from ductile iron. R250 dynamic range.

280AP-MR-LR2868 stands for a battery powered LoRa wireless endpoint operating at 868MHz free frequency band. The unit is encasolated in a mushroom antenna with a 1.5m long comminication cable to connect to a water meter base unit.





Memo





Memo





Memo

About Spire Metering Technology

Spire Metering is a global leader in flow and energy management solutions.

Through continuous innovation, we transform complex ultrasonic technology into affordable, reliable solutions for accurate flow and energy measurement. Spire Metering offers water, heat, and electricity meters as well as AMR/AMI solutions. To find out how we can help today, please tell us about your application.

